

#### 2010 Ryan White All Grantee Meeting

# Housing for Persons with HIV/AIDS Stable Housing Outcomes

David Vos
Director, Office of HIV/AIDS Housing
U.S. Department of Housing and Urban
Development

August 24, 2010



# U.S. Department of Housing and Urban Development -- Mission

Create strong, sustainable, inclusive communities and quality affordable homes for all.

HUD Strategic Plan FY2010-2015 May 12, 2010



## **HUD Strategic Plan 2010-2015**

## Goal 2: Meet the Need for Quality Affordable Rental Homes

 End Homelessness and Substantially Reduce the Number of Families and Individuals with Severe Housing Needs

## Goal 3: Utilize Housing as a Platform for Improving Quality of Life

- Improve health outcomes;
- Improve housing stability through supportive services for vulnerable populations including seniors, persons with disabilities, homeless persons and those at risk of being homeless



## **Federal Strategic Plans:**

...every person, regardless of age, gender, race/ethnicity, sexual orientation, gender identity or socioeconomic circumstances, will have unfettered access to high quality, life extending care, free from stigma and discrimination.

National HIV/AIDS Strategy for the United States
July 13, 2010



## **Federal Strategic Plans:**

No one should experience homelessness.

No one should be without a safe, stable place to call home.

Federal Strategic Plan to Prevent and End Homelessness June 22, 2010



## **Barriers to Housing**

For very-low income households, "insufficient & shrinking supply" of affordable housing

- 5.9 million very low-income renter households had "worst case needs," in 2007 due to
- severe rent burdens (5.5 m, 93%) or
- inadequate units (0.2 m, 3.5%), or both (0.2 m 4.4%).

For extremely-low income HH, for every 100 HH only 76 affordable rental units in supply (with 44 units available)

Source: HUD PDR Worst Case Housing Needs 2007, May 2010



## Special Needs – Prevent and End Homelessness

643,000 homeless persons on any given night

- 1.56 million persons accessed shelters (2009 Annual Homeless Assessment Report, 6/16/10)
- 4% reported as persons living with HIV/AIDS (24,800+)
- 3 to 10% are HIV positive (10X infection rate of general US population)
- HIV infections 3 times to 16X higher for homeless or unstably housed Americans.



## **Special Needs – Stable Housing**

122,403 households with HIV/AIDS reported having unmet housing needs:

- 51% for on-going rental assistance support
- 30% short-term housing payment
- 19% residency in supportive housing facility

95,100 households assisted in HOPWA (61% with HUD funds & 39% in related leveraged resources, 2009 reports).

11% HOPWA clients homeless at intake

18% of Ryan White program clients without permanent housing (95,400 of 530,000 est. NHAS 7/13/10)



## **HOPWA FY2010 Funding**

\$335 million HOPWA Appropriation (increase of \$25 million; 8.1%)

- Formula: \$298.485 million (124 grantees)
- Competitive: Renewals \$33.165 million (29)
- Technical Assistance: \$3.35 million as part of HUD Transformation Initiative



## **HOPWA Housing Assistance**

- Permanent housing support affordable and appropriate housing
  - Rental assistance (tenant-based)
  - Facility-based housing units
- Short-term support prevent homelessness
  - Rent, mortgage, utility payments (up to 21 weeks)
  - Short-term/transitional housing



## **HOPWA Supportive Services**

- One-fourth of program funds on social services, mostly case management
  - primary focus on housing stability
  - referrals to medical care, mental health, substance abuse, and other essential support services, often with linkages to Ryan White agencies
- Improve financial stability through SSI eligibility, employment supports
- Supportive services for HOPWA clients who are housed through other funding



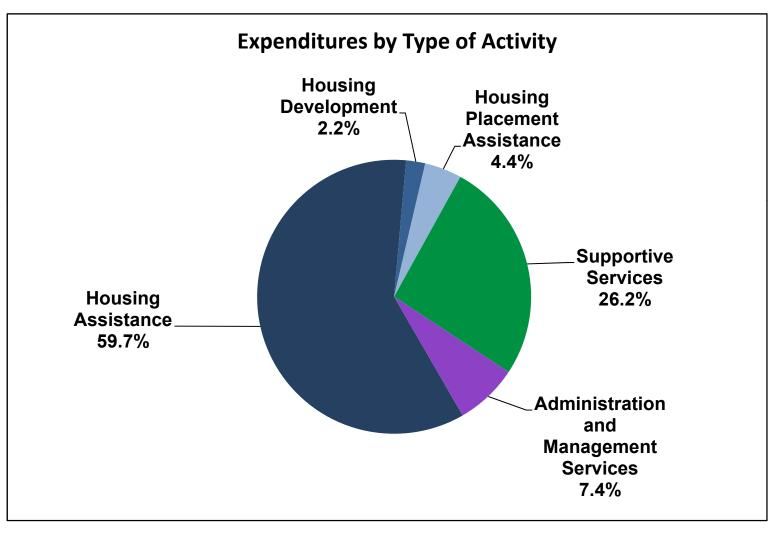
## **Client Assistance plans**

How a client moves through the housing program:

- Outreach, intake, client assessment,
- Delivery of housing and services,
- Use of emergency, transitional, or permanent housing, as appropriate,
- Arrangements for continued housing, if feasible, out-placed to more self-sufficient and independent living.

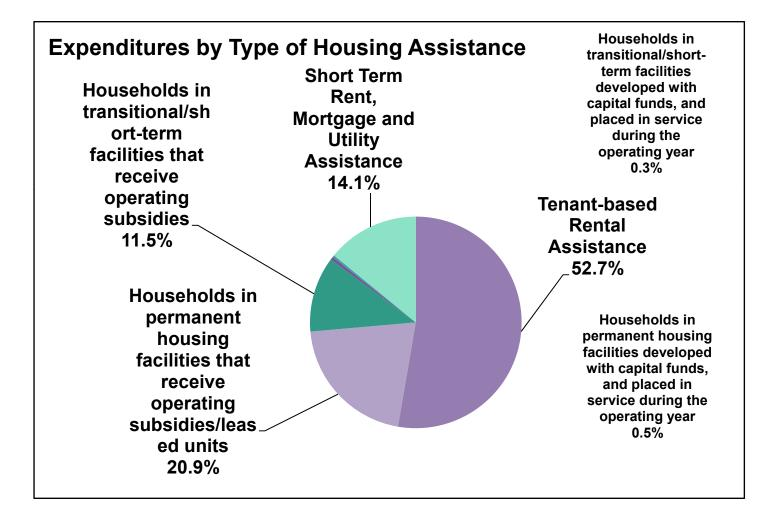


## HOPWA Activity Costs (PY2009 data)



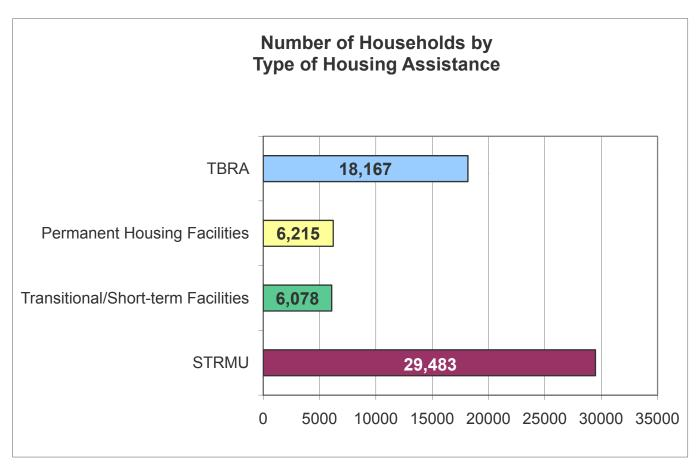


## Costs by Housing Type (PY2009 data)





## 58,210 Households in HOPWA



PR2009 data, adjusted with 1,733 reported for more than one type



### **Access to Care Outcome Results**

Housing plan – maintaining on-going housing: 93%

Case manager/benefits counselor w. service plan: 89%

Primary health care provider w. service plan: 67%

Medical insurance or medical assistance:

• Sources of income: 77%

PY2008-09 data HH receiving HOPWA housing assistance



#### **HOPWA Outcome Results**

- Permanent Housing % of households with housing stability, 23,862 households
- Short-term/TH Support % of households with stable outcomes or reduced risks of homelessness,
   34,505 households

**On-going needs** – 48% of STRMU and 10% in ST/TH facilities w. expected on-going housing needs;

**Unstable results** -- 5% with STRMU and 29% in ST/TH facilities.

Source HOPWA performance reports PY2008-09



## **Housing & Health Connections**

Housing and Health Study (HUD & CDC Study)

Housing is predictor of improved health outcomes... AIDS and Behavior, Nov. 2007 and Dec. 2009

Strategies for Improving Homeless People's Access to Mainstream Benefits and Services

Mixed success replacing service dollars; strong central organization was key; success at reducing structural barriers to benefits...
HUD Office of Policy Development and Research, May 2010



#### **HUD Resources FY2010**

Recovery (\$13.6 billion) & other appropriated resources:

- \$1.5 billion Homelessness Prevention and Rapid Re-Housing (HPRP), e.g. 6-18 months rental assistance, housing placement, case management.
- \$6 billion Neighborhood Stabilization Program
   (NSP), e.g. rehab & acquisition of foreclosed & abandoned
   properties, as housing facilities, 25% very low income households.
- \$43.5 billion HUD total, includes Consolidated Plans/CDBG, HOME Affordable Housing (e.g. TBRA), Continuum of Care Homeless Assistance, other funds and HOPWA (\$335 million).



#### "Needs-based" Prevention

- Low-income households facing the loss of housing, e.g., pending eviction, foreclosure, or the termination of utilities, see 17 factors in HPRP)
- Demonstrated with documentation for actual costs, not reimbursed from other resources.
- Alleviates the payment delinquency, avoids eviction or at least offers temporary stability.
- Individual housing service plans developed, to guide longer-term goals and access to support



#### **New Prevention Tools**

Homeless Prevention & Rapid Re-Housing/HPRP

- Temporary financial assistance and/or services to help persons gain housing stability
  - 6-18 months rental assistance, housing placement, case management.
- Intent is to serve persons who:
  - Are homeless or would be homeless <u>but for</u> this assistance
  - Can remain stably housed after this temporary assistance ends

Emergency Solutions Grants (pending implementation) in HEARTH -- Homeless Emergency Assistance and Rapid Transition to Housing Act of 2009



#### **Prevention Models**

Example, Indiana HOPWA coordinated with HPRP

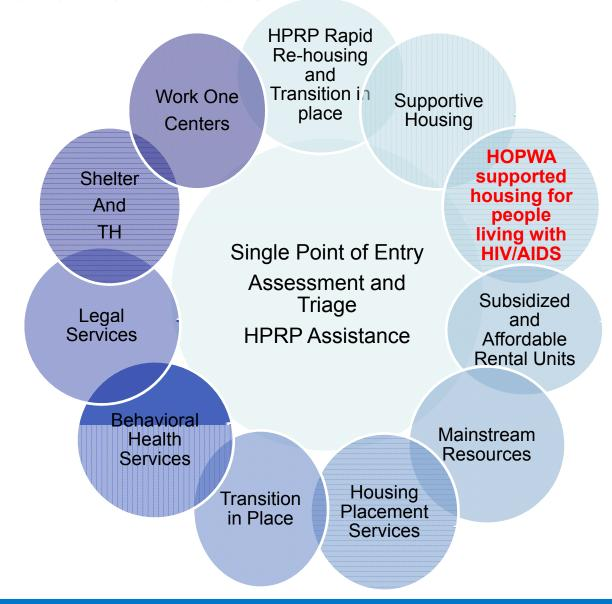
- Prevention stabilize at risk households
- Diversion keep from entering shelter system
- Rapid Rehousing move households out of shelters and transitional housing as quickly as possible







### **Indiana Model**





#### **Federal Coordination Tasks**

- Increase number of clients with permanent housing
- Integration of HIV testing, care, substance abuse/mental health services & housing
- Collocation of HIV-related services at housing and nontraditional sites
- Streamlined data collection
- Bundled or braided funding demonstrations
- Coordination with State and local health officials to improve Federal, state and local programs
- Annual reporting and target setting
- Evaluation and transparency in results



## **HOPWA**, Steps Forward

- Update formula allocations and guidance
  - Data on persons living with HIV & housing costs
  - Measure performance and transparency
- Opportunities within HUD transformation plans
  - New Strategic frameworks
  - Mainstream access for special needs households
  - Informed Consolidated Planning
  - Coordination with prevention resources
  - Rental assistance management
  - New partnerships with DHHS, VA, other agencies
  - New engagement with providers in capacity building.



#### Web Resources:

www.hud.gov/offices/cpd/aidshousing/index.cfm
HOPWA information and documents

www.HUDHRE.info/HOPWA section on the Homelessness Resource Exchange

Find a Local HOPWA Program

AIDS.GOV



#### **Final comment:**

House Concurrent Resolution 137:

...direct relationship..housing and...HIV infection...health outcomes

...living conditions (involve)...safety, privacy and efforts to promote self respect, human dignity

May 24, 2010