



Aligning Quality Initiatives across Ryan White Parts: Lessons Learned from Cross Part Collaborative

Clemens Steinbock Thursday, August 26; 10-11:30am Washington 4 RWA-0421



Learning Objectives

- Understand benefits and uses of working collaboratively with other agencies in your region for quality management
- Learn how to develop shared performance measures, a cross-Part quality management plan and a joint approach to build capacity for quality improvement within your state/region
- Learn tips on how to initiate cross-Part collaboration to align quality efforts in your state/region

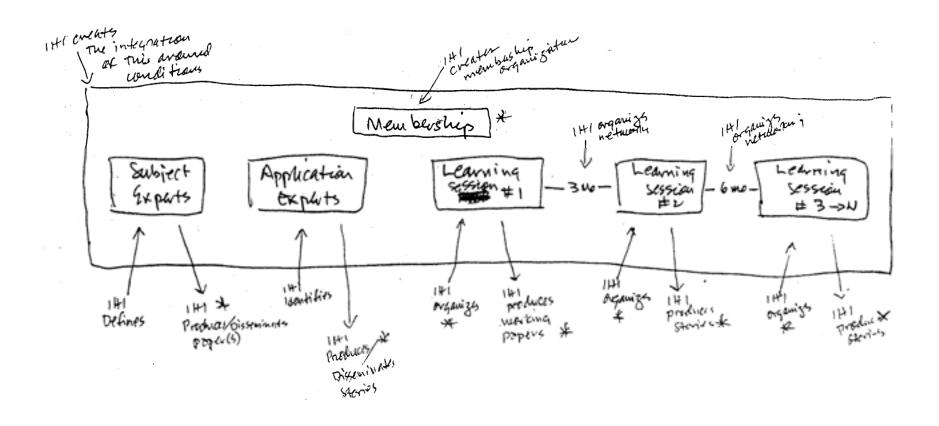


Agenda

- Brief overview of the Collaborative Model
- Findings of the HAB/NQC Cross-Part Collaborative
- Panel discussion with the Team Leaders from CT,
 NJ, PA, TX, & VA
- Q&A session



Collaborative Model, Paul Batalden (1994)





Collaborative Model

When Collaboratives work well?

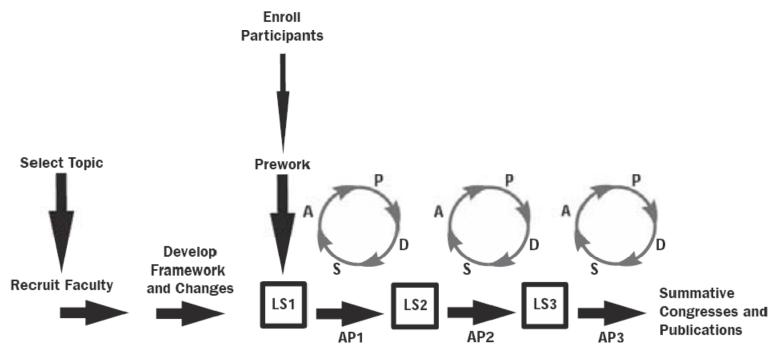
- There are gaps between knowledge and practice
- There are large variations in practices
- We need to accelerate improvements
- We can learn a lot more working together than we can working separately

When Collaboratives do NOT work well?

- Research for new knowledge
- Single-setting (team) focus
- Small changes to existing systems
- Benchmarking project



IHI Breakthrough Series Collaborative Model



LS1: Learning Session AP: Action Period P-D-S-A: Plan-Do-Study-Act

Supports:

Email • Visits • Phone Conferences • Monthy Team Reports • Assessments



HAB Quality Improvement Collaboratives

Collaborative	Timeframe	Participating Grantees				
Part C & D Collaborative	Jun '00 through Nov '01	81 ambulatory care clinics				
Part A Collaborative	Nov '02 through Aug '03	5 City Departments of Health				
Part B Collaborative	Nov '04 through Nov '06	8 State Departments of Health				
Low Incidence Initiative	Jun '06 through May '08	17 State Health Department of Health				
Cross-Part Collaborative	Oct '08 through Apr '10	96 federally funded grantees in 5 states				
TGA Initiative	Jun '08 through Sep '09	5 City Departments of Health				







Cross-Part Collaborative: An Opportunity to Provide Seamless HIV Care in Your State

My Video Postcard...





Cross-Part Collaborative

- 5 State Teams: CT, NJ, PA, TX, & VA with representation from all Ryan White HIV grantees
- 86 grantees from the 5 States
- 18 Months: initiated Oct 08 through May 10
- 4 face-to-face Learning Sessions:
 - Oct 08; Apr 09; Oct 09; May 10



Estimated Number of Persons Living with AIDS, All Ages, 2007

Rank (1=high 51=low)	Persons Living with AIDS All Ages		
Inited States	100.0% ¹		
l. New York	16.1%		
. California	14.0%		
. Florida	10.3%		
. Texas	7.5%	14. Louisiana	
. Pennsylvania	4.1%	15. South Carolina	
i. New Jersey	3.8%	15. Ohio	
i. Georgia	3.8%	17. Tennessee	
3. Illinois	3.6%	17. Michigan	
. Maryland	3.3%	17. Connecticut	
0. Massachusetts	2.0%		
l1. Virginia	1.9%		
1. North Carolina	1.9%		
11. District of Columbia	1.9%		

Source: www.statehealthfacts.org



The Stake for the Cross-Part Collaborative

• % of AIDS Cases in the US: 19%

• % of New AIDS Cases in the US: 18%

• % of Persons Living with AIDS in the US: 19%

Source: www.statehealthfacts.org



Cross-Part Collaborative Goals

- **Alignment** Strengthening statewide collaboration across all US federally funded HIV provders
- **Priority Setting** Shared quality improvement goals
- **Data Collection -** Standardized data collection, reporting, and monitoring processes across the state
- QI Projects Statewide joint improvement project
- Capacity Building Capacity building activities for quality improvement statewide



Can We All Play in the Same Sandbox?





Can Patients Receive Seamless HIV Care?



Are We Impacting the Care of People with HIV?





Cross-Part Collaborative: Bi-monthly Measures

- Required Measures
 - Required #1: CD4 T-cell count
 - Required #2: HAART
 - Required #3: Medical Visits
 - Required #4: PCP Prophylaxis
 - Required #5: Cross-Part Data Submission
 - Required #6: Reporting of Disparities
- Optional Measure



HAB/NQC Cross Part Collaborative

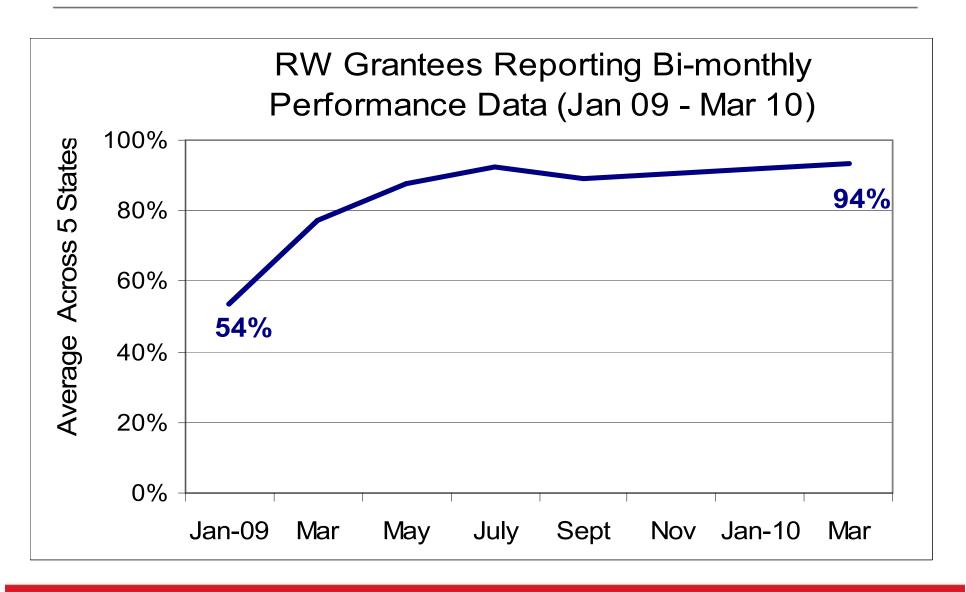


- Statewide QM committee with representation of all Parts with identified leaders and subcommittees structures
- Statewide contact list of all federallyfunded HIV providers
- Routine measurement of key HIV indicators every two months of all grantees in the state
- Engagement of grantees in statewide QI projects with documented improvements
- Statewide written QM plan
- Pooling resources across grantees for QI
- Statewide conferences on quality to include all grantees in the state for sharing and capacity building
- Routine statewide newsletters around quality improvement activities

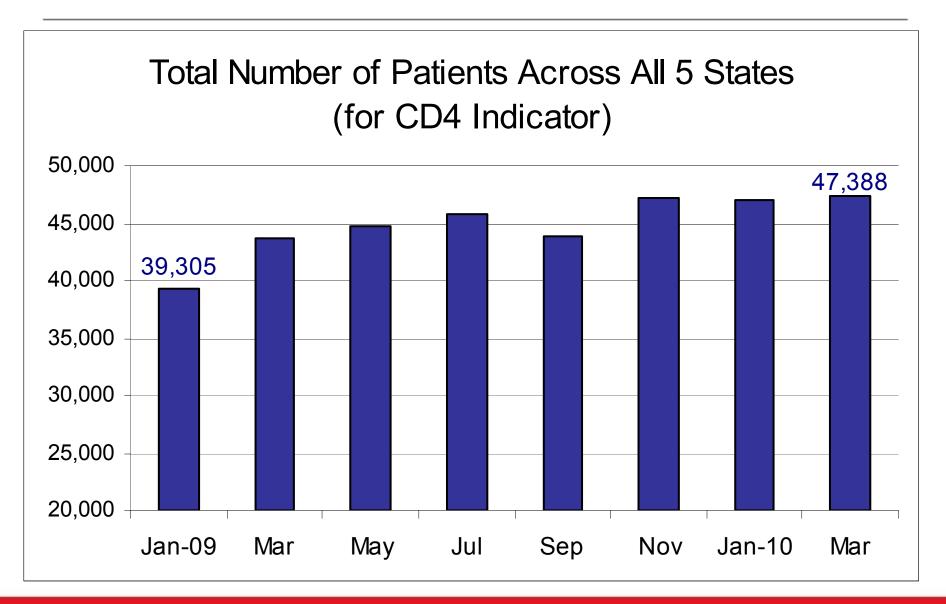


My Video Postcard...





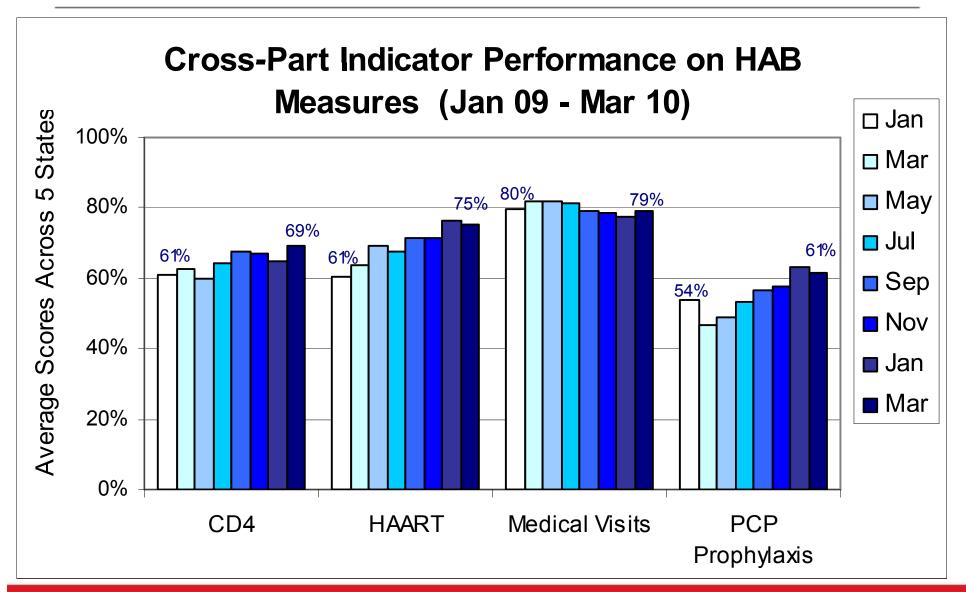






	СТ		NJ		PA		TX		VA	
Activity	10/08	4/10	10/08	4/10	10/08	4/10	10/08	4/10	10/08	4/10
Structure to meet all RW grantees in State				•		•		•		•
Statewide quality performance measures		•	•	•		•	•	•		•
Statewide data collection		•		•		•		•		•
Cross-Part QM Plan		•		•		•		•		•
Statewide QI project initiated		•		•		•		•		•
Statewide QM newsletter			•	•		•		•		
Statewide online QM needs assessments	•	•	•	•		•		•	•	
QI trainings for all Parts		•	•	•	•	•	•	•		•
Online space for statewide QM				•	•	•		•		•
Cross-Part QM at Statewide HIV conferences				•		•		•		•







Improvement Ideas

- NJ created a Buddy System for peer TA
- PA conducted webinars and offered TA
- Online space for statewide QM NJ, VA, TX, PA
- Using online surveys to gather input PA, NJ, CT
- Statewide QM newsletters to share data and activities ALL
- Obtaining buy-in through QM Plan Signing Ceremony VA, CT
- Launching first statewide HIV conferences TX, NJ, VA, PA
- Offering CEU's for QI project NJ
- Cross-Part budget shared by grantees- PA
- Creation of cross-grantee positions for quality NJ, CT, PA





Legacy of Cross-Part Collaborative

- Reach of 1 out of 5 people living with HIV in the U.S.
- Demonstration of vertical/horizontal health system integration to improve HIV care
- Model for regional/statewide harmonization; impact beyond quality improvement
- Unified measures for frequent data collection
- Data to show the effectiveness of the last 18-month
- Power of unmandated collaboration



Lessons Learned

- Courage of setting bold and complex goals
- To improve care is not rocket science; not skill but will
- Using simple and effective frameworks/models work
- Small testing ('What can you do till next Tuesday?')
- 'Share Senselessly, Steal shamelessly!'
- Power of peer-learning
- How important champions are!
- Multiple learning channels




"I can't understand why people are frightened of new ideas. I'm frightened of old ones."

John Cage




Quality Improvement Publications



Building Capacity of Statewide Quality Management Programs

NQC Guide for Ryan White HIV/AIDS Program Part B Grantees


New York State Department of Health AIDS Institute Health Resources and Services Administration HIV/AIDS Bureau



Planning and Implementing a Successful Learning Collaborative


Guide to Build Capacity for Quality Improvement in HIV Care


New York State Department of Health AIDS Institute Health Resources and Services Administration HIV/AIDS Bureau





Quality Improvement Publications





Panel Discussion

The focus for the panel discussion:

- How can we engage all regional stakeholders so that all individual agencies pull on the same QI rope? How can we develop one regional QM plan?
- How can we select uniform quality indicators and collect performance data across all HIV providers in a state/region?
- How can we identify common quality improvement goals across sites and regions to work and share QI projects?
- How can we build a common QI vision across Parts and HIV providers in your state?



Aha Moment and Action Planning

- What have you learned from this workshop?
- What will you do differently in response to this workshop?
- Complete the Action Planning Form on your chair

NQC Activities at the AGM 2010 – Join Us!

Monday, August 23, 2010

- 11am: Improve Your Care and Services with Consumer Input (Quality Institute 1) Delaware A
- 2:30pm: Creating a Culture for Quality Improvement (Quality Institute 1) Delaware A

Tuesday, August 24, 2010

8:30am: Quality in Hard Times (Quality Institute 1) - Delaware A

Wednesday, August 25, 2010

- 8:30am: Quality Improvement 101/HAB Quality Expectations (Quality Institute 2) Maryland B
- 11am: An Introduction to Performance Measurement (Quality Institute 2) Maryland B
- 3:30pm: How to Share Performance Data to Spur Improvement (Quality Institute 2) Maryland B

Thursday, August 26, 2010

- 8am: Strategies to Measure and Improve Patient Retention Rates Washington 2
- 10am: Aligning Quality Initiatives: Lessons Learned from Cross-Part Collaborative Washington 4
- 10am: Quality Management for Non-Clinical Care Washington 1

Visit our NQC/HIVQUAL Exhibit Booth in the Exhibit Area

· Pick up hard copies of QI Publications and meet your staff and consultants





Clemens Steinbock National Quality Center (NQC)

212-417-4730

National Quality Center.org

Clemens@NationalQualityCenter.org

