



Increasing Pneumococcal Vaccination Rates by EMR Flagging Jameela J. Yusuff MD MPH MS FACP Jonathan Nedd, RN MPH

BACKGROUND

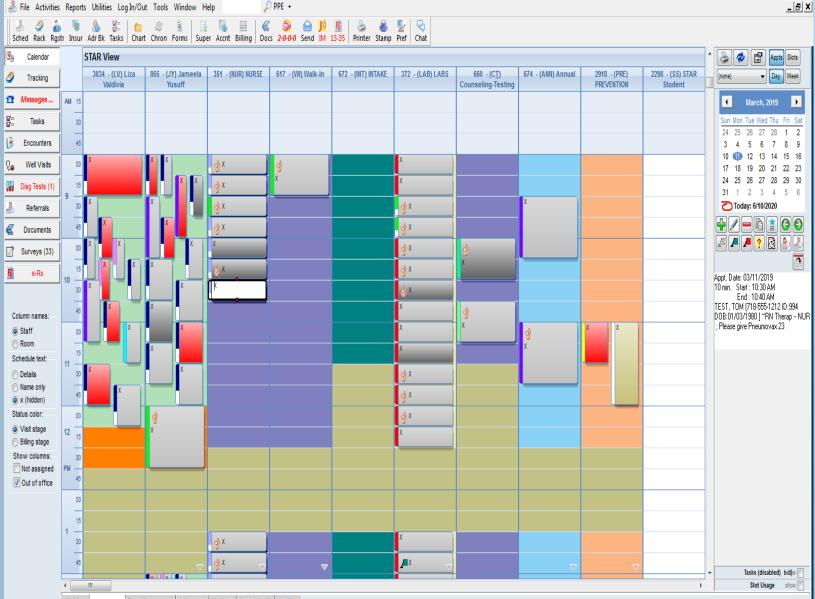
As patients living with HIV/AIDS age, vaccination to pneumococcal pneumonia remain a critical component of primary prevention of pneumococcal disease. Despite the importance, many patients do not receive the vaccination and many healthcare workers are not familiar with the dosing schedule. In order to overcome these barriers, STAR Health Center flagged all chart due for pneumococcal vaccination.

PURPOES

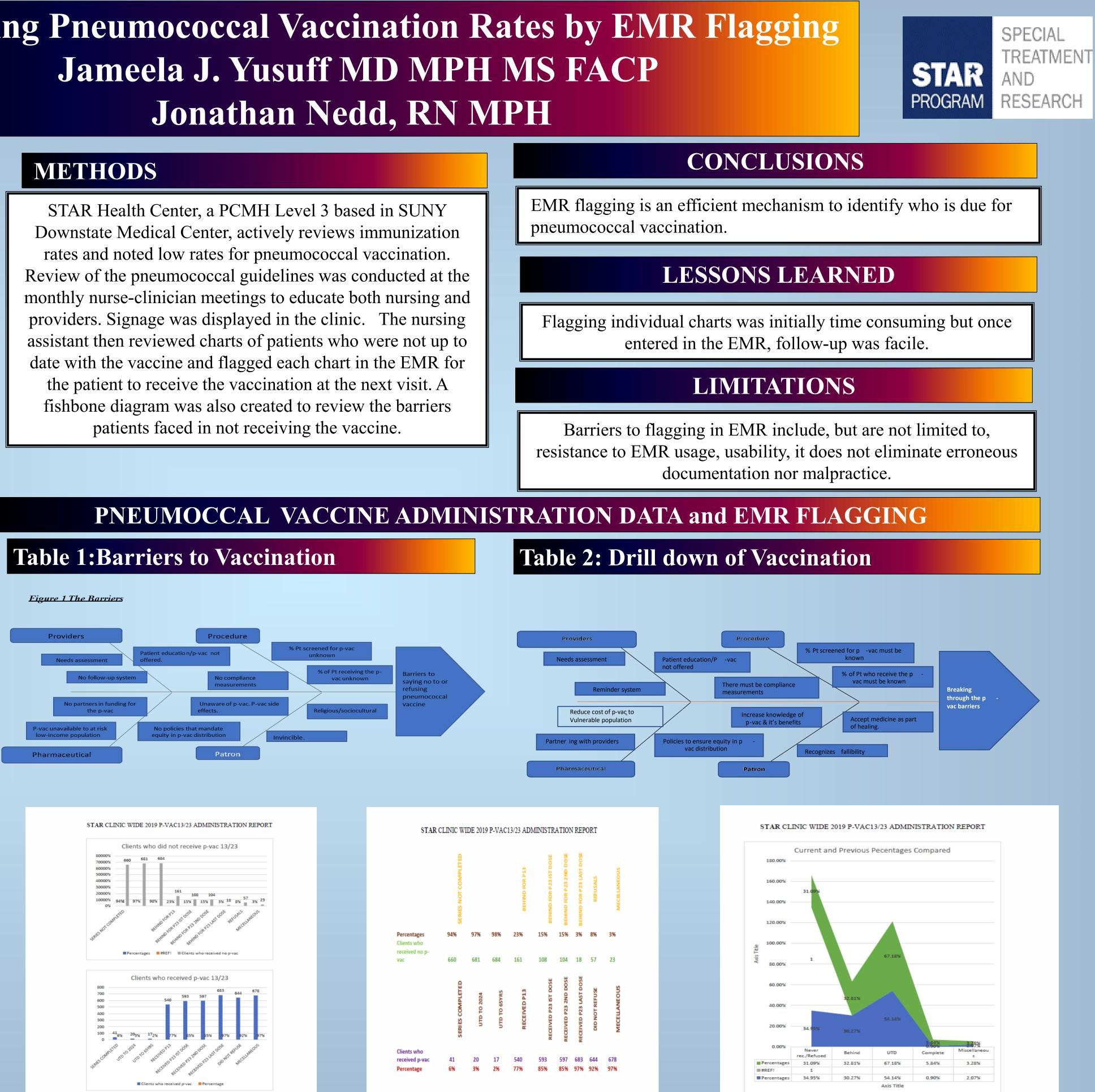
STAR Health Center, a part C Ryan White funded, implemented the flagging of each client's chart to ensure that at each visit the provider will be aware of the client's vaccination status and which dose would be required at that time.

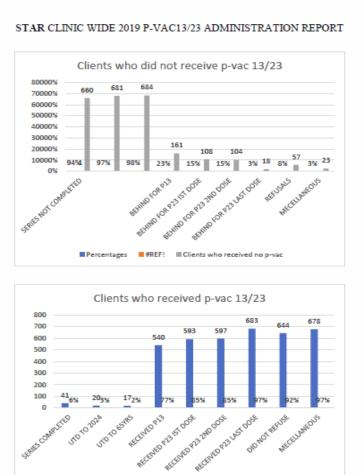
RESULTS

Baseline pneumococcal rates was 54%. After implementing flagging system in EMR, rates improved within 6 months to 67% completed. Approximately 8% of patients refused vaccination, citing various barriers which included patient, provider and system wide barriers.



STAR Health Center, a PCMH Level 3 based in SUNY Downstate Medical Center, actively reviews immunization rates and noted low rates for pneumococcal vaccination. Review of the pneumococcal guidelines was conducted at the providers. Signage was displayed in the clinic. The nursing assistant then reviewed charts of patients who were not up to date with the vaccine and flagged each chart in the EMR for the patient to receive the vaccination at the next visit. A fishbone diagram was also created to review the barriers patients faced in not receiving the vaccine.

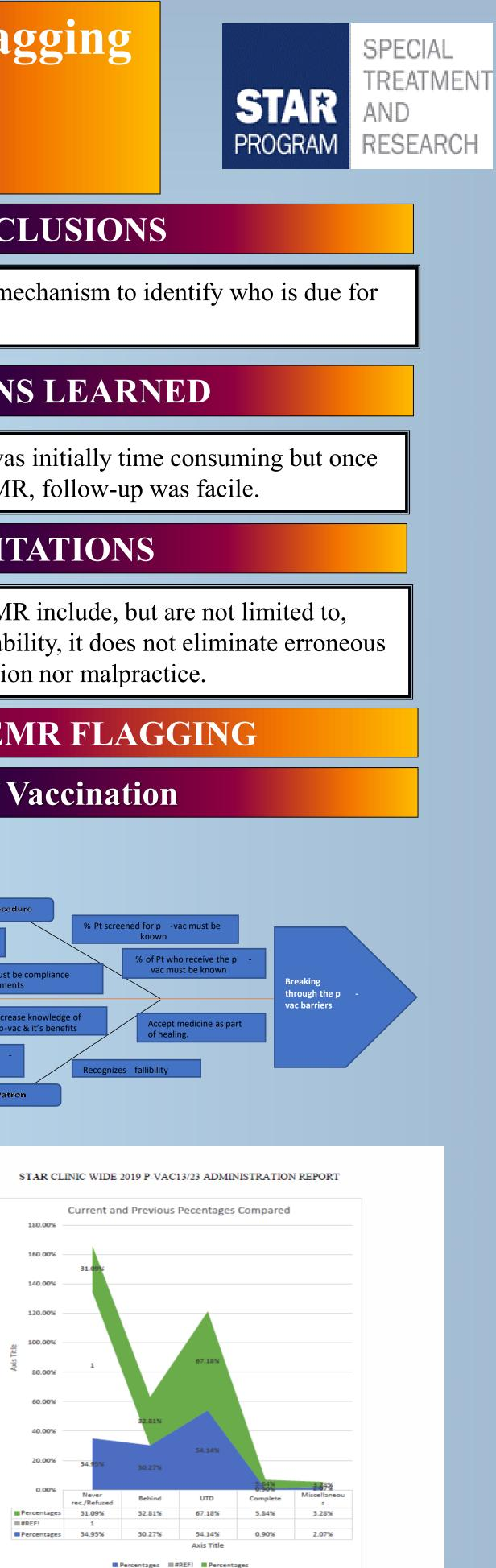






My View STAR View Case Management Adherence Medicine Mental Health Nutrition # of Appointments: 113 Pat.ID: 994 Sum Co-PayRec'd = \$0.00 Monday March 11, 2019 Wk#:1

	SERIES NOT COMPLETED			BEHIND FOR P13	BEHIND FOR P 23 IST DOSE	BEHIND FOR P23 2ND DOSE	BEHIND FOR P23 LAST DOSE	REUSALS	MECELIANEOUS
Percentages Clients who received no p-	94%	97%	98%	23%	15%	15%	3%	8%	3%
vac	660	681	684	161	108	104	18	57	23
	SERIES COMPLETED	UTD TO 2024	UTD TO 65YRS	RECEIVED P13	RECEIVED P23 IST DOSE	RECEIVED P23 2ND DOSE	RECEIVED P23 LAST DOSE	DID NOT REFUSE	MECEILANEOUS
Clients who received p-vac	41	20	17	540	593	597	683	644	678
Percentage	6%	3%	2%	77%	85%	85%	97%	92%	97%



regaPrint www.postersession.co