Service Use Variation and Associations with Viral Suppression: Five Years of Minneapolis-St. Paul TGA Data

M. Wheatley,¹ A. Peterson,² J. Wolfson,¹ J. Hanft,² D. Rowles,³ T. Blissett,³ E. Enns¹

1. University of Minnesota,

22

- 2. Hennepin County Ryan White HIV/AIDS Program
 - Minnesota Department of Human Services

RYANNHITE CONFERENCE ON HIV CARE & TREATMENT

Introduction & Objectives



- Motivation: Address disparities in viral suppression outcomes
- Objectives:
 - To assess variation in RWHAP service use by race/ethnicity
 To estimate the causal effect of service use on viral suppression outcomes
- Understanding which RW services are used, how often, how much, by whom and how service use is associated with VS can help identify areas for quality improvement

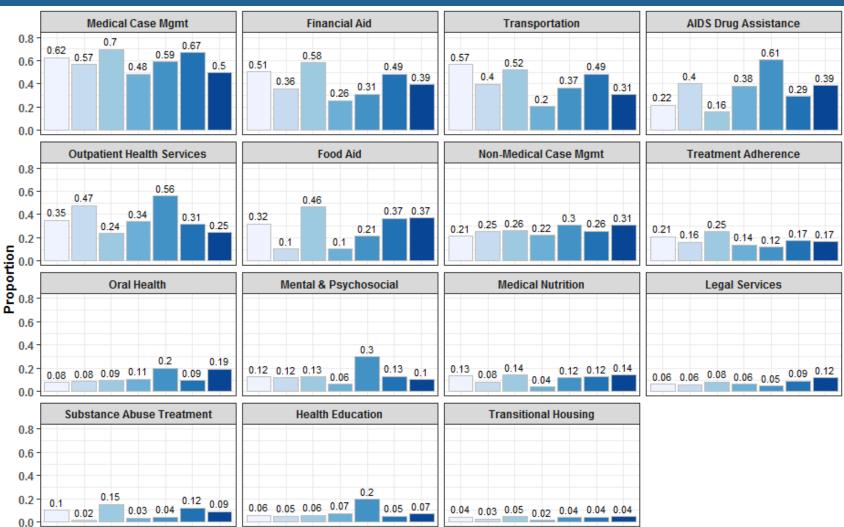




- Data: Demographics, service encounters, viral load tests between 2015-2019 (~3,500 clients per year)
- **Descriptive analyses:** variation of service utilization
- Causal inference methods:
 - Propensity scores to adjust for probability of service
 Logistic regression using generalized estimating equations
 - oPredict potential outcomes, estimate RDs, bootstrap SEs
- Outcome: sustained viral suppression (all viral tests suppressed in a year)

Results

RYANNHITE CONFERENCE ON HIV CARE & TREATMENT



Proportion of Clients Using Services, by Race/Ethnicity

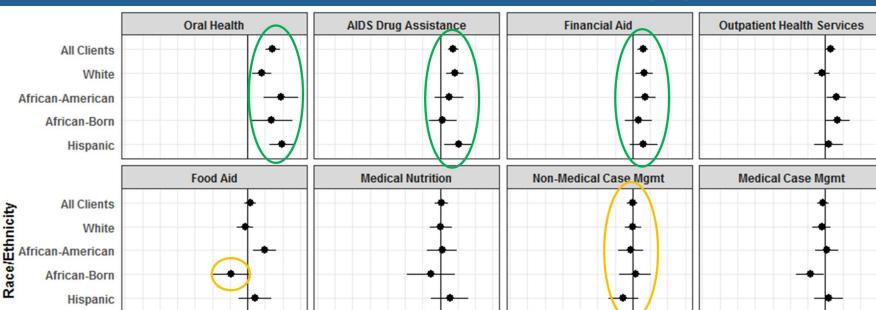
 Service use varied substantially by race/ethnicity

 ADAP: 22% African American vs. 61% Hispanic

 Food Aid: ~10% Asian and African-born vs. 30-40% for others

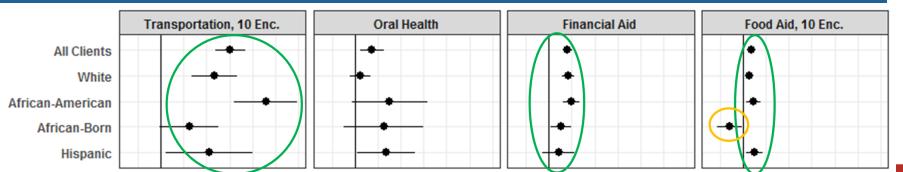
Results





Risk Difference for Probability of Viral Suppression (VS)

Risk Difference for VS for Each Additional Service Encounter



- Oral health, ADAP, and financial aid had positive impacts on VS
- Transportation and food aid had positive impacts on VS at higher intensities of service use
- Effects generally consistent across race/ethnicity with some exceptions





- Understanding service use variation allows programs to start investigating why differences exist and can inform quality improvement
- Results support continuation of programs that address socioeconomic needs of people living with HIV, but also highlight a need to ensure these services are designed and delivered in ways that equitably serve all clients.