

City of Paterson: Improving HIV Health Outcomes through the Coordination of Supportive Employment and Housing Services – Demonstration Sites

Project Staff

Milagros Izquierdo Anusha Dayananda Jesse Thomas Denise Coba Jaimi Rodriguez Alyse Rokita Thomas Schucker X'Zaviour Johnson Khalilah Daniels Tisa Smith Paula Tenebruso

LEAD AGENCY:

City of Paterson, New Jersey



PARTNER AGENCY:

City of Paterson, RWHAP RDE Systems Collaborative Research Buddies of New Jersey

CAPCO
Bergen Family Center
Team Management 2000, Inc.

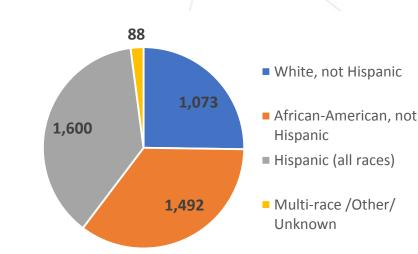
Introduction

Geographic Landscape

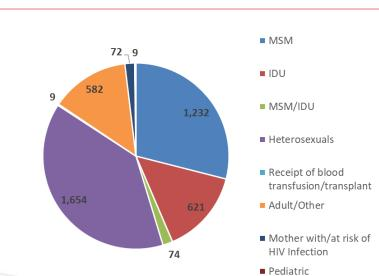
Brief description of local HIV epidemic

In 2017, there were approximately 4,348 persons living with HIV/AIDS (PLWH), in Bergen and Passaic Counties, New Jersey. The general population is comprised of only 11% African American/Black and 19% Hispanic/Latino and together account for more than 74% of HIV/AIDS incidence.

HIV Prevalence by Race/Ethnicity







88%

7.5%

4.7%(1)

Viral suppression homeless or unstably housed

unemployed or underemployed

The Challenge

- Meeting baseline enrollment targets due to a late start with SPNS grant award acceptance, IRB delays, and SPNS team and partner development.
- Learning how to gain access to incarcerated populations. Building relationships and leverage with local departments of correction and probation officers.
- Developing new pathways for identifying SPNS eligible clients residing in the Bergen and Passaic County area.
- Provider capability to track and measure Housing and Employment Outcomes through improved data collection and analysis

Key Partnerships

- Straight & Narrow
- Bergen-Passaic Housing Authority
- Homeless Shelter network
- Bergen Housing Authority
- City of Passaic
- Other Ryan White, medical and housing providers

Total of 4 MOUs established.

• Department of Education

- Division of Vocational Rehabilitation Services (DVRS)
- One Stop Career Center
- Passaic County Jail
- Department of Parole
- Department of Probation
- Bergen-Passaic library
- County collegesNJ Reentry Program

Focus population

This SPNS Project serves clients at or below 400% of federal poverty level who have unmet housing and/or employment needs, with a special focus on members of racial and ethnic minority communities living with HIV/AIDS.

Priority target population-

- Hispanic and African American PLWH
- PLWH with Incarceration History

The Program Model

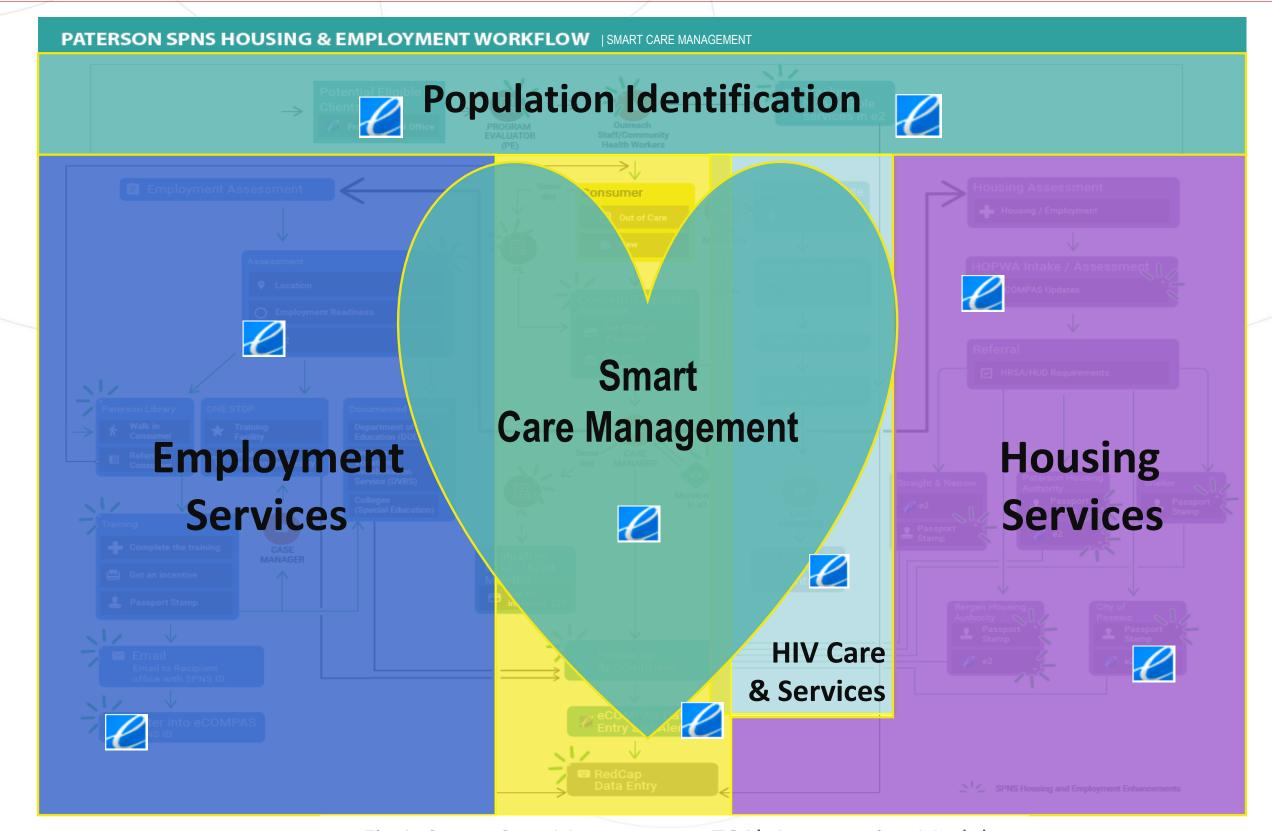


Fig 1. Smart Care Management- TGA's Intervention Model

Lessons Learned

Teamwork, can do approach. The RWHAP developed a list from eCOMPAS⁽²⁾ of potentially eligible clients who were out of care or not virally suppressed. This list was distributed to subrecipient's for engagements of potential clients. This process generated few referrals.

Partnership: Being flexible and creative, transforming barriers into win-win arrangements. SPNS and City of Paterson's Ryan White and HOPWA program was introduced to non-RWHAP organizations. Through technical assistance new methodologies were developed for accessing and infiltrating local jail and probation sites for potential referrals.

The Power and Challenge of coordination, monitoring and tracking. A coordinated approach using technology, resources and expanded networking created an opportunity to better define the SPNS intervention and coordinate program workflow.

* HRSA Acknowledgement

This project was supported by the Health Resources and Services Administration (HRSA) of the U.S. Department of Health and Human Services (HHS) under grant number H97HA31432Special Projects of National Significance (SPNS) Initiative, Improving Health Outcomes Through the Coordination of Supportive Employment & Housing Services, in the amount of \$300,000 awarded to DEMONSTRATION SITE. No percentage of this project was financed with non-governmental sources. This information or content and conclusions are those of the authors and should not be construed as the official position or policy of, nor should any endorsements be inferred by HRSA, HHS or the U.S. Government.

(1) Bergen-Passaic general population unemployment rate. Data specific to PLWH is not available(2) Electronic Comprehensive Outcomes Measurement Program for Accountability and Success

Special thanks to TA Provider.
Alison O. Jordan
Jacqueline Cruzado-Quinones

Key Innovation

- The **Smart Care Management** Intervention model was developed; a city-wide coordinated **data-driven Process Improvement** approach leverages existing health, housing and employment services to improve HIV population health outcomes. Smart Care Management uses IT solutions for quality management and more.
- Multi-lingual public awareness campaign launched across the TGA.
- A low health-literacy **e2MyHealth** Patient Portal was expanded to SPNS ETAP clients and RW/HOPWA clients in the TGA.
- A real-time *MyCareContinuum* Dashboard was launched in eCOMPAS⁽²⁾ for SPNS and expanded to all RW/HOPWA providers in the TGA to assist monitoring activities.
- eCOMPAS⁽²⁾ National Resource guide was expanded to include employment training and services resources now accessible to the entire TGA network (RW and HOPWA).

Preliminary Outcomes

Individual level

- ✓ 11 clients successfully housed and 1 client employed
- ✓ Increase client engagement and retention in housing and employment program
- ✓ Staff time savings, freeing up valuable time to spend on providing HIV care Service
- ✓ Empowering clients with their health information through the e2MyHealth Patient Portal

System level

- ✓ Streamlined, coordinated system facilitates improved data collection and reporting.
- ✓ Quality management process improvements, including identification of service reporting gaps, facilitates more accurate assessments and improved service plans.
- ✓ Automate Client Satisfaction data collection.
- ✓ Improved coordination of case management activities among case managers, community health workers, housing and employment specialists.
- ✓ Collaborations between the RW service network and community based organizations leverage resources and improves information sharing. Improved information sharing leads to improved outcome documentation.