RWHAP Part D Expenditures Report

$\leftarrow \rightarrow C$			
Part D Program Total			
	Prior FY Carryover		
	Amount	Percent	
Non-Services			
a. Clinical Quality Management			
b. Administrative			
c. Indirect Costs			
Non-services Subtotal			
d. Core Medical Services			
e. Support Services			
Total Service Expenditures			
Total Expenditures (Service + Non-service)			
Total Remaining Unobligated Funds	'		

2022 Instruction Manual

Release Date: August 11, 2023

Public Burden Statement: An agency may not conduct or sponsor, and a person is not required to respond to, a collection of information unless it displays a currently valid OMB control number. The OMB control number for this project is 0915-0390, and the expiration date is 7/31/2026. Public reporting burden for this collection of information is estimated to average four hours per respondent annually, including the time for reviewing instructions, searching existing data sources, gathering and maintaining the data needed, and completing and reviewing the collection of information. Send comments regarding this burden estimate or any other aspect of this collection of information, including suggestions for reducing this burden, to HRSA Reports Clearance Officer, 5600 Fishers Lane, Room 14N-39, Rockville, MD 20857.

HIV/AIDS Bureau Division of Policy and Data Health Resources and Services Administration U.S. Department of Health and Human Services 5600 Fishers Lane, Room 9N164A Rockville, MD 20857





Table of Contents

Icons Used in This Manual	1	
Background	2	
Accessing the Expenditures Report	3	
Completing the Expenditures Report	6	
Expenditures Report Navigation		
Recipient Information	8	
File Upload	9	
Expenditures Report	10	
Part D Expenditure Categories	13	
Validating and Submitting the Expenditures Report	16	
Frequently Asked Questions	19	
Glossary	20	

Icons Used in This Manual

The following icons are used throughout this manual to alert you to important and/ or useful information for filling out the Expenditures Report.



The note icon highlights information that you should know.



The tip icon points out recommendations and suggestions that can make it easier filling out your report.



The question mark icon indicates common questions and their answers.



All new text in the document is indicated with a gray highlight.



The no icon indicates answer options that cannot be selected or information that cannot be entered under certain circumstances in the report.

Background

The Ryan White HIV/AIDS Program (RWHAP) Part D provides grants to local, community-based organizations to provide outpatient family-centered primary and specialty medical care and support services to help low-income women, infants, children, and youth with HIV.

RWHAP Part D grant recipients are required to provide certain program and fiscal reports each year, including an annual Expenditures Report. The RWHAP Part D Expenditures Report serves as a reference to determine how recipients subsequently expended funds that were allocated to them for the budget period and initially reported on in the RWHAP Part D Allocations Report. RWHAP Part D recipients must submit the RWHAP Part D Expenditures Report in the HRSA Electronic Handbooks (EHBs) no later than 90 days after the budget period end date listed on the Notice of Award.

If you have programmatic questions about the RWHAP Part D Expenditures Report, please contact your Division of Community HIV/AIDS Programs (DCHAP) project officer. If you need additional assistance or have technical questions about the RWHAP Part D Expenditures Report, please contact RWHAP Data Support at 1-888-640-9356 or RyanWhiteDataSupport@wrma.com.

Accessing the Expenditures Report

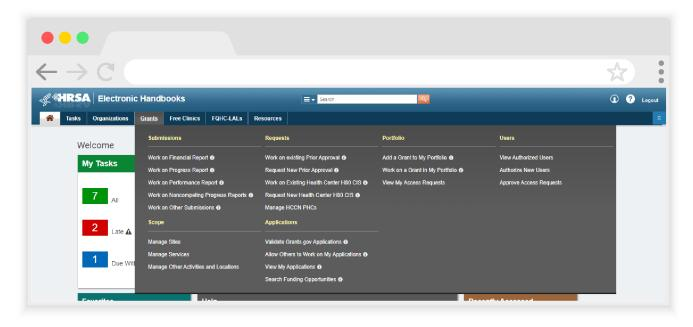
The RWHAP Part D Expenditures Report is accessible via the HRSA EHBs. You must have an account with appropriate access to your agency's grant to view and complete the report. To access the RWHAP Part D Expenditures Report, follow the steps below:

STEP ONE: Log in to the <u>HRSA EHBs</u> site. From the HRSA EHBs homepage, hover your cursor over the "Grants" tab at the top of the screen and select "Work on Other Submissions" under the "Submissions" header (<u>Figure 1</u>).



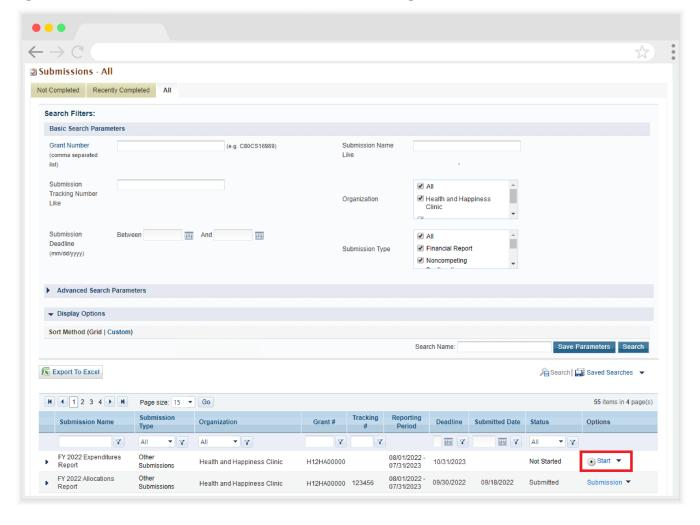
If you need assistance with your credentials or logging into the EHBs, contact the EHBs Customer Support Center at 1-877-464-4772.

Figure 1. HRSA EHBs: Screenshot of the Grants Drop-Down Menu



STEP TWO: On the next page, "Submissions - All," under the "Submission Name" column, locate the Expenditures Report you would like to access (Figure 2). Under the "Options" column, select "Start" or "Edit." The first time the report is accessed the link will read "Start," but once the report has been started, the link will instead read "Edit." A new window will appear.

Figure 2. HRSA EHBs: Screenshot of the Submissions - All Page





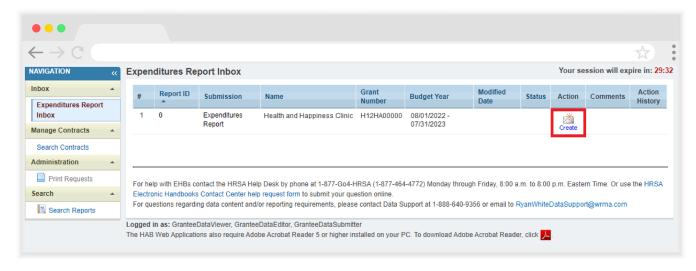
Searching for "Expenditures" in the filter header of the "Submission Name" column may help you find your current Expenditures Report faster.



If you need help navigating the EHBs to find your annual Expenditures Report, call the EHBs Customer Support Center at 1-877-464-4772.

STEP THREE: You are now in the Expenditures Report Inbox (<u>Figure 3</u>). To access your Expenditures Report, select the envelope icon under the "Action" column on the right side of the page. The first time you access the report, the envelope icon will read "Create," but once the report has been started, the icon will instead read "Open."

Figure 3. RWHAP Part D Expenditures Report: Screenshot of the Expenditures Report Inbox Page



Completing the Expenditures Report

The RWHAP Part D Expenditures Report is an aggregate report that captures budgetary information on the expenditure of grant funding for the specified budget year. The fiscal data submitted as part of the Expenditures Report are entered directly into the report in the HRSA EHBs.

While the Expenditures Report system does provide recipients access to the Grantee Contract Management System (GCMS), it is there solely for your reference. The RWHAP Part D Expenditures Report does not utilize your agency's contracts in the GCMS, and all expenditures data are entered directly into your agency's Expenditures Report.

Once recipients have entered all values and completed their report, they can validate and submit it, at which point it is sent to their DCHAP project officer for review. If you need assistance or have programmatic questions about the RWHAP Part D Expenditures Report submission, please contact your DCHAP project officer.

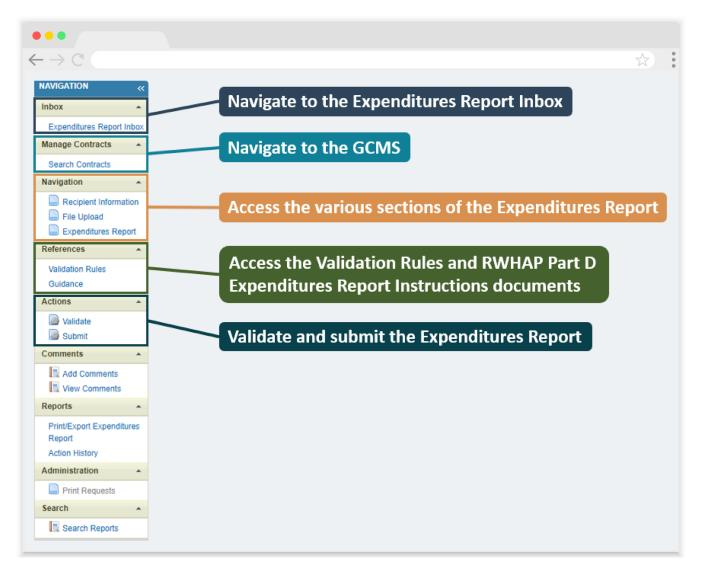
Expenditures Report Navigation

Navigation through the Expenditures Report web system and within the Expenditures Report itself is done using the Navigation panel on the left side of the screen (Figure 4). Use the links in the Navigation panel to access the different sections of the Expenditures Report as well as to validate and submit it.



If you need help navigating the Expenditures Report web system, contact <u>RWHAP Data Support</u> for assistance at 1-888-640-9356 or email <u>RyanWhiteDataSupport@wrma.com</u>.

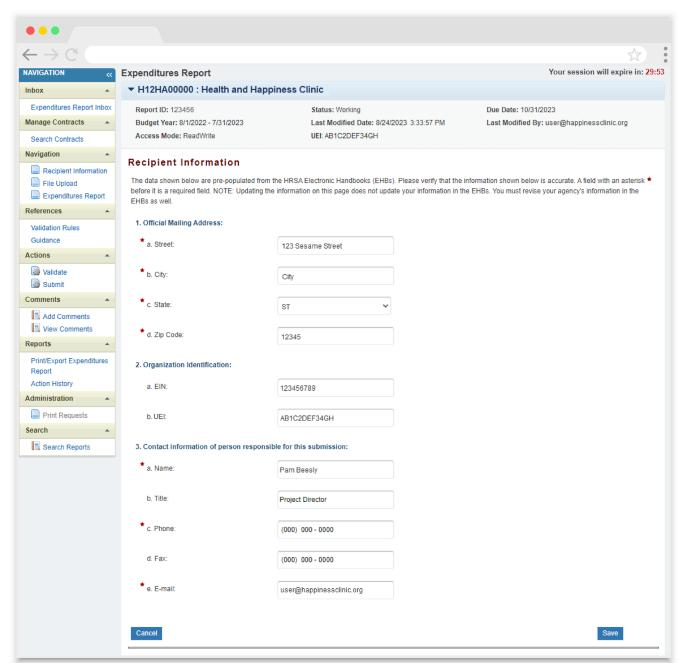
Figure 4. Expenditures Report Navigation Panel Guide



Recipient Information

Once you open the RWHAP Part D Expenditures Report, you will be taken to the Recipient Information section of the report (<u>Figure 5</u>). This section is pre-populated with information from the HRSA EHBs. Review all information and ensure it is accurate and up to date. Edit any field by selecting the text box. Once you have finished reviewing and making any necessary updates, select "Save" on the lower-right corner of the page.

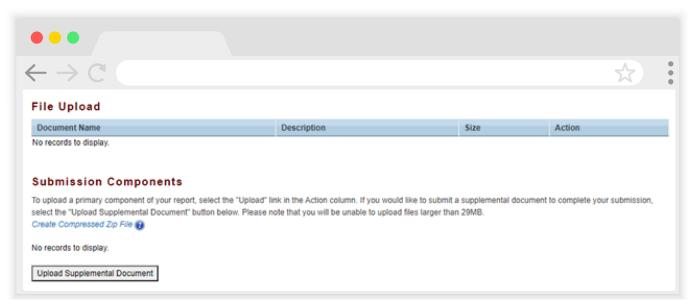
Figure 5. RWHAP Part D Expenditures Report: Screenshot of the Recipient Information Page



File Upload

For the RWHAP Part D Expenditures Report, there are no required additional forms to upload. If your project officer requests any additional documentation as part of your submission, you can use the supplemental document upload feature. Select "File Upload" in the Navigation panel on the left side of the screen and then select the "Upload Supplemental Document" button at the bottom of the page. Locate and select the supplemental documentation saved on your computer to add it to your report.

Figure 6. RWHAP Part D Expenditures Report: Screenshot of the File Upload Page



Expenditures Report

To access the Expenditures Report section, select "Expenditures Report" in the Navigation panel on the left side of the screen. The Expenditures Report section comprises three editable subsections: Award Information, Part D Program Total, and Part D Expenditure Categories, including Core Medical Services and Support Services. Each component captures budgetary information on the award amount expended during the budget period for each category listed.

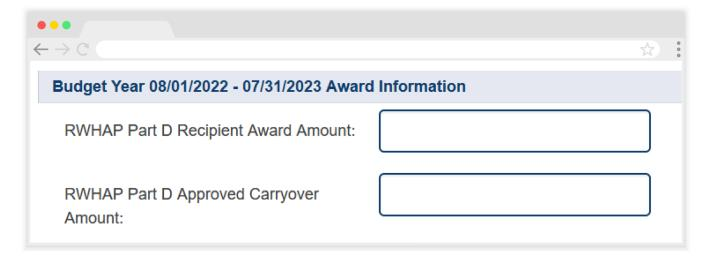
The Expenditures Report section has 62 editable fields that you must complete with a response. If you do not have any expenditures in a particular category, enter a "0" for that field. After entering a value for every field, select "Save" at the lower-right corner of the page.

Award Information

The *Award Information* section (Figure 7) contains two editable fields that you must complete.

- RWHAP Part D Recipient Award Amount: Enter the total amount of your agency's RWHAP Part D award indicated on your agency's final NoA.
- RWHAP Part D Approved Carryover Amount: Enter the total unobligated RWHAP Part D award amount remaining at the end of the previous year's budget period that, with the approval of the grants management specialist (GMS), was carried forward to the current year's budget period to cover allowable costs of this budget period.

Figure 7. RWHAP Part D Expenditures Report: Screenshot of the Award Information Section



Part D Program Total

The Part D Program Total section (Figure 8) of the RWHAP Part D Expenditures Report contains six editable fields that must be completed:

a. Clinical Quality Management

- Prior FY Carryover: Enter the approved amount of RWHAP Part D
 award carryover from the previous year that was expended to support
 clinical quality management activities in the current budget year.
- Reporting FY: Enter the total amount of your agency's RWHAP Part
 D award that was expended to support clinical quality management
 activities.

b. Administrative

- Prior FY Carryover: Enter the approved amount of RWHAP Part D
 award carryover from the previous year that was expended to support
 recipient administration activities in the current budget year.
- Reporting FY: Enter the total amount of your agency's RWHAP Part
 D award that was expended to support recipient administration
 activities.



The total amount expended on recipient administration, including from your agency's prior year carryover and current year awards, may not exceed 10 percent of your total award.

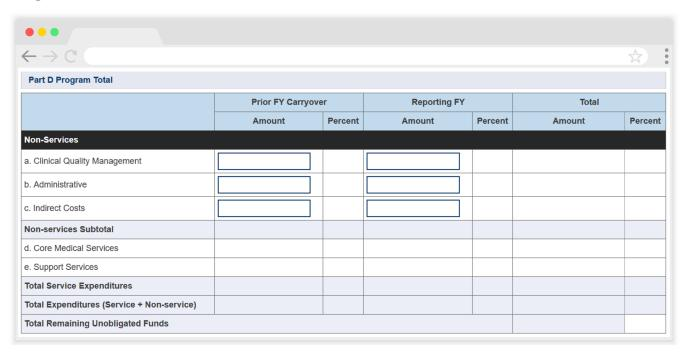
c. Indirect Costs

- Prior FY Carryover: Enter the approved amount of RWHAP Part D award carryover from the previous year that was expended on indirect costs in the current budget year.
- Reporting FY: Enter the total amount of your RWHAP Part D Award that was expended on indirect costs.



The total amount expended on recipient administration and indirect costs combined may not exceed 10 percent of your total award.

Figure 8. RWHAP Part D Expenditures Report: Screenshot of the Part D Program Total Section



Part D Expenditure Categories

The Part D Expenditure Categories section (Figure 9 and 10) is split into two parts: Core Medical Services and Support Services. Each row lists a different service category. There are two columns: Prior FY Carryover and Reporting FY, with fields for your agency's expenditures toward each service category.



To review the RWHAP core medical and support service categories, see PCN #16-02 on the HRSA HAB website.

In each *Prior FY Carryover* field, enter the approved amount of RWHAP Part D award carryover from the previous year that was expended to support that service category in the current budget year.

In each *Reporting FY field*, enter the amount of your agency's RWHAP Part D award that was expended to support that service category.



Early Intervention Services (EIS) is not an allowable service category for RWHAP Part D recipients. This row is blacked out.



If you need help completing the Expenditures Report, contact RWHAP Data Support for assistance at 1-888-640-9356 or email RyanWhiteDataSupport@wrma.com.

Figure 9. RWHAP Part D Expenditures Report: Screenshot of the Part D Expenditures Categories - Core Medical Services Section

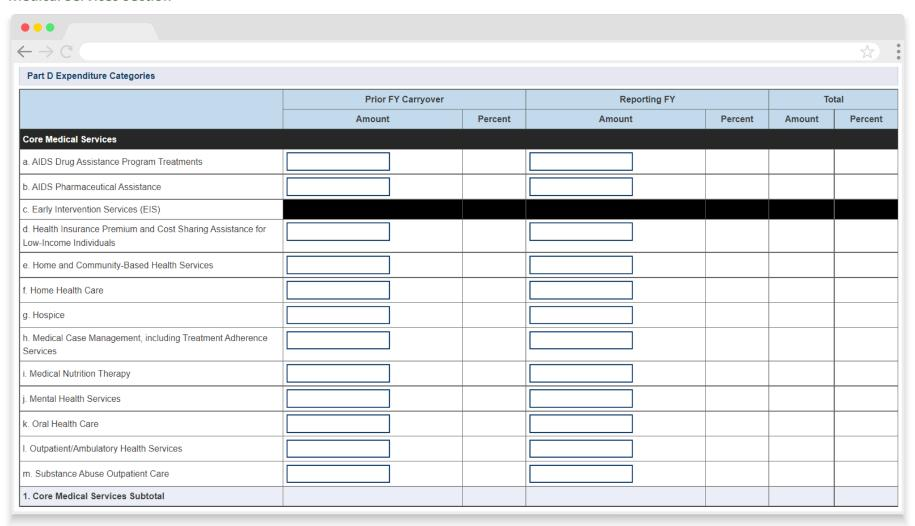
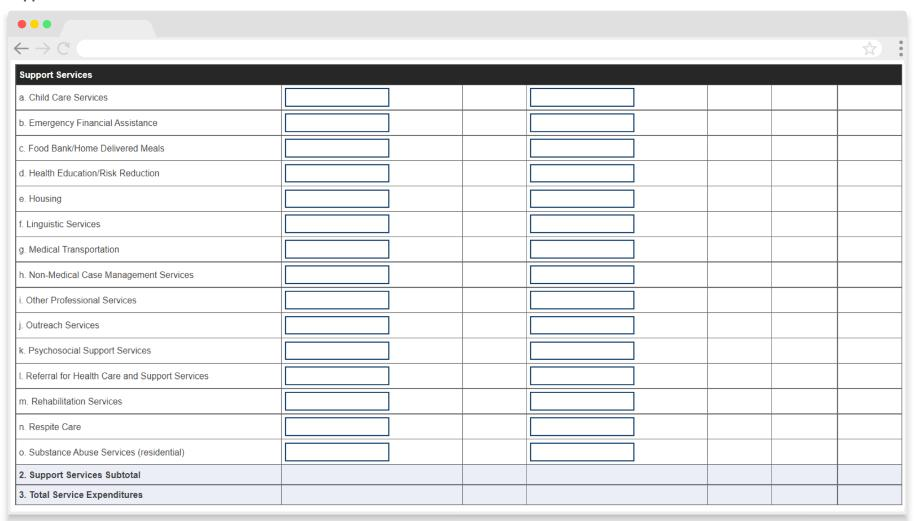


Figure 10. RWHAP Part D Expenditures Report: Screenshot of the Part D Expenditures Categories - Support Services Section



Validating and Submitting the Expenditures Report

After you have completed all required sections of the Expenditures Report, the next step is to validate it. The validation process looks for potential problems in the information you entered and lets you review them before the report is sent to your project officer for review.

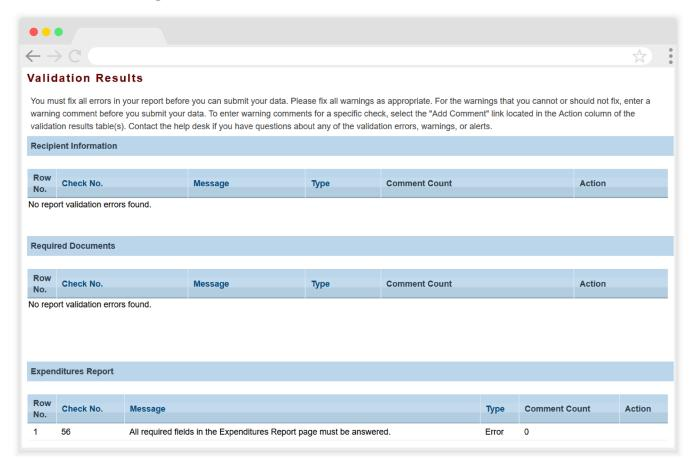
Select "Validate" in the Navigation panel on the left side of the screen to begin the validation process. Wait a few minutes for the process to complete and then refresh the page by selecting "Validate" in the Navigation panel again. The system will either display your validation results or ask you to continue to wait while the validation request continues to process.

If you receive a green congratulations message, then you can proceed to submitting your report. Alternatively, you will see a table of validation results (<u>Figure 11</u>). Validation messages are sorted into categories: errors, warnings, and alerts. For the RWHAP Part D Expenditures Report, there are only errors and alerts.

- Errors must be corrected before submitting the Expenditures Report.
- Alerts are informational, but you should still review and address them if necessary. You may submit the Expenditures Report with an alert.

If you make changes to the information in your report, you must validate your report again using these instructions. Once you have addressed all validation messages as necessary, you are ready to submit your report.

Figure 11. RWHAP Part D Expenditures Report: Screenshot of the Validation Results Page



Once you have addressed all validation messages, you are ready to submit your report. To submit the report, select "Submit" in the Navigation panel on the left side of the screen. On the next page (Figure 12), enter a comment in the text box with any meaningful feedback you have related to your Expenditures Report submission. Read and acknowledge the statement under the comment box by selecting the checkbox. Once done, select the "Submit" button at the bottom of the page.

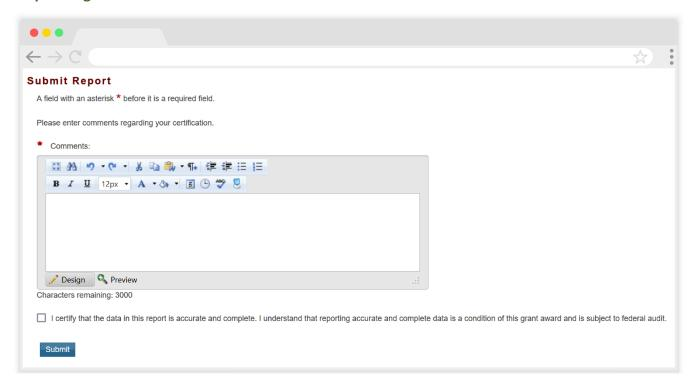


If you need assistance resolving or understanding a specific validation message, contact RWHAP Data Support at 1-888-640-9356 or email RyanWhiteDataSupport@wrma.com.



If you make any changes to your report after validating, you must revalidate your report before submitting.

Figure 12. RWHAP Part D Expenditures Report: Screenshot of the Submit Report Page



? Frequently Asked Questions

I see that I can search my Grantee Contract Management System (GCMS) contracts in the Expenditures Report system. Is the Expenditures Report linked to those contracts?

No, the Expenditures Report is not linked to the contracts in the GCMS. You may view them in the Expenditures Report system for your reference.

Should I enter RWHAP-related funding (program income and/or pharmaceutical rebates) in the Expenditures Report?

No, recipients should not enter any RWHAP-related funding (program income and/or pharmaceutical rebates) in the Expenditures Report.

My Expenditures Report says that it is "locked" and I cannot edit anything. What does that mean?

Another user from your agency is accessing your report. If you believe this is an error, contact Ryan White Data Support by phone at 1-888-640-9356 or via email at RyanWhiteDataSupport@wrma.com.

Glossary

Administrative Agent: An entity that functions to assist the grant recipient, consortium, or other planning body in carrying out administrative activities (e.g., disbursing program funds, developing reimbursement and accounting systems, developing funding announcements, monitoring contracts).

Allocations: The proposed allotment of funds to their different service categories.

Core Medical Services: A set of essential, direct health care services provided to people with HIV and specified in the Ryan White HIV/AIDS Treatment Extension Act. To view a list of core medical services, see <u>PCN #16-02</u>.

Expenditures: The actual allotment of funds to their different service categories after they have been spent.

Fiscal Intermediary: An administrative agent who acts on behalf of the recipient to monitor the use of its RWHAP funds.

Grantee Contract Management System (GCMS): A data storage system that allows recipients to enter and maintain RWHAP contracts.

Indirect Costs: Costs incurred for common or joint objectives which cannot be readily and specifically identified with a particular project or program but are necessary to the operations of the organization, e.g., the cost of operating and maintaining facilities, depreciation, and administrative salaries. For some institutions, the term "facilities and administration" (F&A) is used to denote indirect costs. See PCN #15-01 (Treatment of Costs under the 10% Administrative Cap for Ryan White HIV/AIDS Program) or Appendix IV to Part 75 - Indirect (F&A) Costs Identification and Assignment, and Rate Determination for Nonprofit Organizations for additional information.

Lead Agency: An organization that provides fiscal and administrative management, monitoring, and oversight to HIV providers of direct RWHAP services on behalf of a RWHAP recipient or consortia with which it has contracted.

Notice of Award (NoA): An official document from Health Resources Services Administration (HRSA), HIV/AIDS Bureau (HAB), stating an agency's RWHAP funding amount and funding terms and conditions.

Provider: An agency funded to provide services. Services may include direct core medical and support services to clients as well as administrative and technical services.

Recipient: An organization receiving financial assistance directly from an HHS-awarding agency to carry out a project or program. A recipient also may be a recipient-provider if it provides direct services in addition to administering its grant.

Recipient Administration (Administrative): Activities relating to routine grant administration and monitoring activities.

RWHAP-related Funding of Services: Refers to RWHAP-eligible services that are funded with program income or pharmaceutical rebates, as distinguished from direct RWHAP grant funds. See PCN #15-03 (Clarifications Regarding the Ryan White HIV/AIDS Program and Program Income) and PCN #15-04 (Utilization and Reporting of Pharmaceutical Rebates) for additional information.

Subrecipient: An organization that receives RWHAP funds from a recipient and is accountable to the recipient for the use of the funds. Subrecipients may provide direct client services or administrative services.

Support services: A set of services needed to achieve medical outcomes that affect the HIV-related clinical status of a person with HIV. To view a list of support services, see PCN #16-02.

Validation: A system-administered check that reviews all data entered into the Expenditures Report for consistency with RWHAP guidelines.