

Cross-Agency Data Collaboration: Turning Insights into Action The District of Columbia Experience

Kate Drezner, DC Health

Pamela Oandasan, DC Department of Health Care Finance

Lena Lago, DC Health







Disclosures

The Presenters have no financial interest to disclose.

This continuing education activity is managed and accredited by AffinityCE/Professional Education Services Group in cooperation with HRSA and LRG. PESG, HRSA, LRG and all accrediting organization do not support or endorse any product or service mentioned in this activity.

PESG, HRSA, and LRG staff as well as planners and reviewers have no relevant financial or nonfinancial interest to disclose.

Commercial Support was not received for this activity.



Learning Objectives

At the conclusion of this activity, the participant will be able to:

- 1. Describe the value of establishing an inter-agency data-sharing agreement
- 2. Describe the steps involved with matching claims, program and surveillance datasets
- 3. Identify data-driven opportunities for programmatic enhancements



Obtaining CME/CE Credit

If you would like to receive continuing education credit for this activity, please visit:

http://ryanwhite.cds.pesgce.com



Presentation Outline

- Collaboration and establishing a data-sharing agreement
- Executing data-sharing
- Outcomes of data-sharing
- Call to Action and Next Steps
- Challenges and Other perspectives



Data-Sharing Agreements Foster Collaboration

- Data sharing between DC Health and Department of Health Care Finance
- Initially involved aggregate-data only
- Mutual goals and value add of client-level data sharing
- Timeframe for execution of DSA





Medicaid Program Perspective

Data Sharing with DC Health means:

- Better coordinated care and reduced duplication of services
- Better information on social-determinants of care
- Better information on lab data and ARV medication data
- Increased understanding of comprehensive care, potential gaps in services, and opportunities for interventions



Surveillance Program Perspective

Use the HIV care continuum data to:

- Identify best practices
- Create technical assistance plans for individual providers
- Determine disparities in care by key demographics
- Improve overall health outcomes among people living with HIV

Reliably identifying HIV cases in claims data

 Explore stricter criteria for HIV-related claims and diagnosis code/ARV drug code combinations



Ryan White Program Perspective

Service and clinical data

- Overlapping populations
- Data completeness and quality
- Service utilization patterns and outcomes
- Continuum of care comparison by insurance types

Coordination of benefits and payer of last resort requirement



Effectively Managing the Analysis Process

- Communication, relationship building, and regular contact
- Defining clear goals and objectives in the beginning
- Establishing a work plan and track:
 - Status
 - Action Steps
 - Responsible Members
 - Deadlines
- Shared responsibility to organize/host meetings and update the work plan
- Learning and analyzing the data



Develop a Work Plan: Establish Goals

- Host project kick-off meeting to establish clear goals, timelines and analysis plan
- Prioritizing objectives
- Tracking status
- Action steps
- Responsible members
- Completion dates
- Benchmarks/measures



Data Analysis: Understanding the Data

- Data dictionaries
- Identifying data variables of interest
- Timeframe
- Mechanism for exchanging/sharing data
- Data-matching and results review



Valuable Data Elements: What to Share

DOH (HAHSTA)

Lab results

Other non-medical related activities

Service utilization

Medicaid (DHCF)

Claims

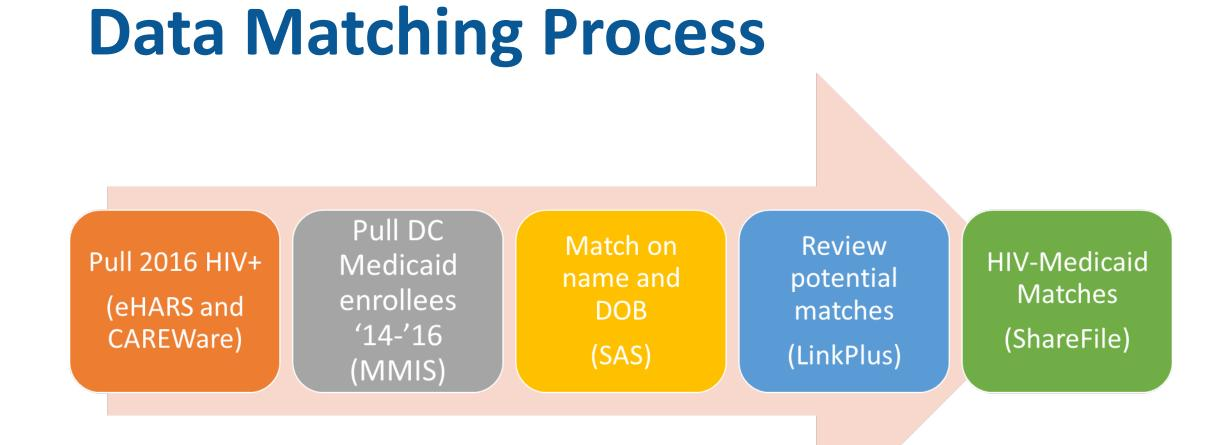
Other medical related activities

Other diagnoses

Enrollment (length/churn)

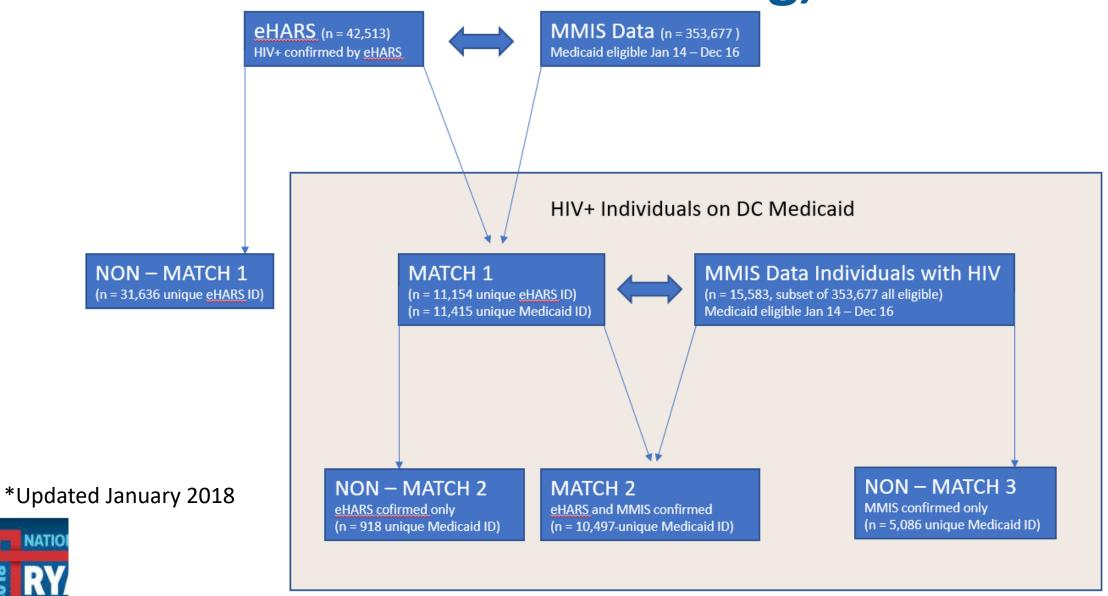
Expenditures





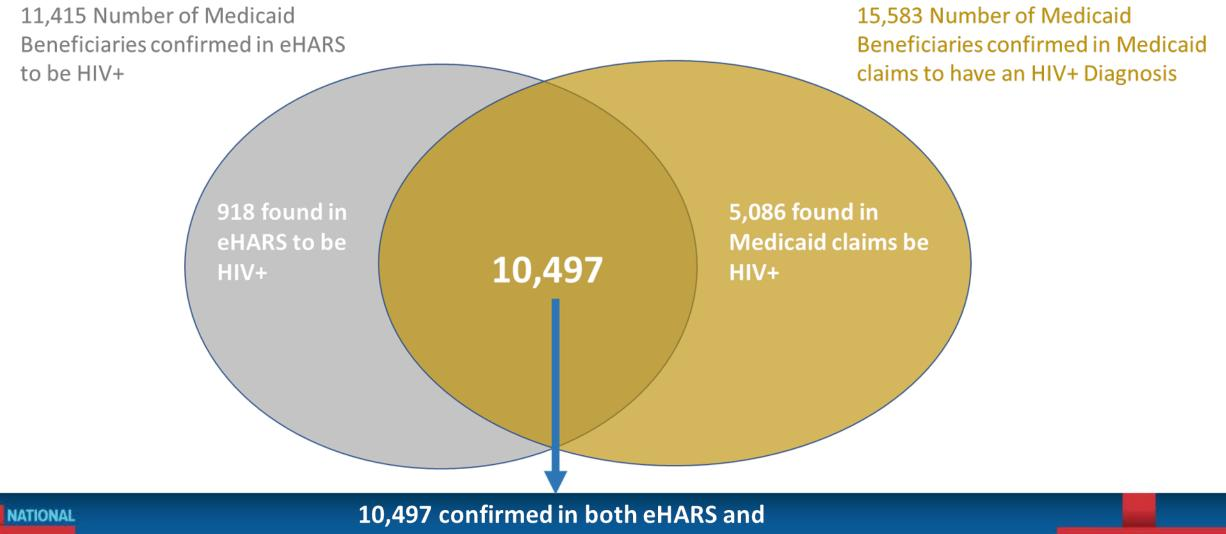


eHARS and MMIS Matching, 2014-2016*



CE ON HIV CARE & TREATMEN

Among Medicaid Beneficiaries



YAN WHITE Me

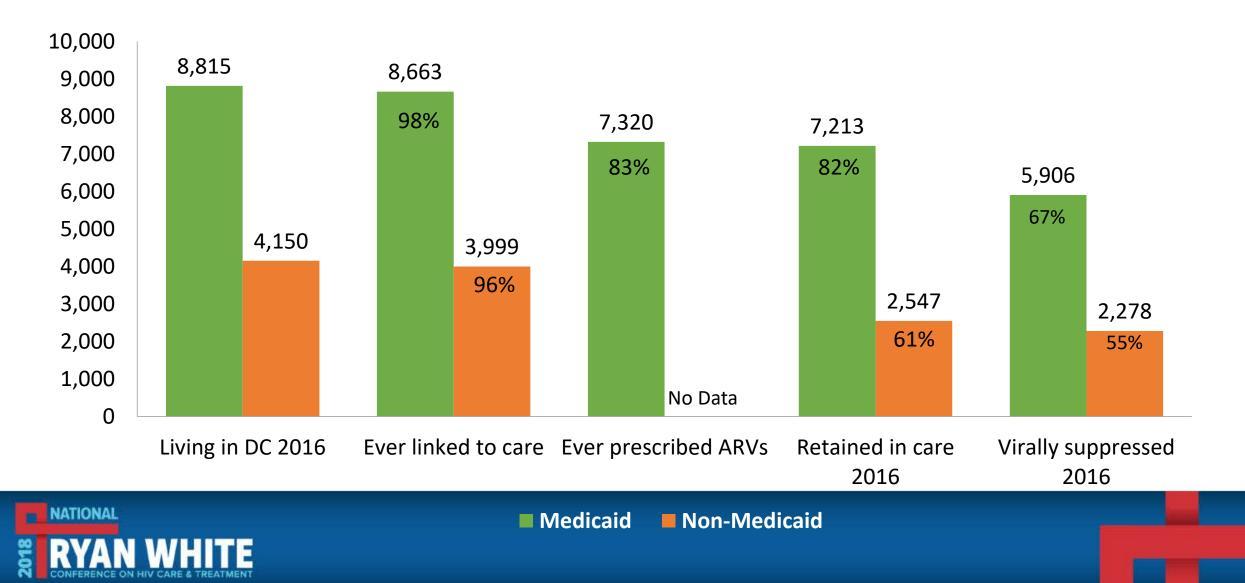
Medicaid claims to have an HIV+ diagnosis

Data Matching Results

- 68% of people living with HIV in DC are on Medicaid
- 5,086 HIV-related claim not in eHARS
 - 4,269 (84%) HIV Diagnosis Code Only
 - 3,014 (71%) 1 HIV Diagnosis Code Only
 - 671 (13%) ARV code only
 - 146 (3%) Both HIV Diagnosis and ARV codes
 - DIS investigations
 - Outcomes TBD



HIV Care Continuum: Medicaid vs. Non-Medicaid



Challenges and Lessons Learned

- Defining a HIV+ person in Medicaid data
- Distinguishing PrEP and PEP from HIV+ in claims data
- Working across departments sharing data and results while preserving confidentiality
- Using integrated data to improve programs and inform policy



How We Use Data: Program and Policy Changes

- Expansion of data-sharing
 - Expenditure data
 - Hepatitis C
 - PrEP
- Planned next steps



Partnership Resources

- What does it take to make this relationship successful all perspectives?
- HIV Health Improvement Affinity group feedback from federal partners
- CMS and Mathematica Quality Improvement Coaching



Contact Information

Kate Drezner

Epidemiologist | HAHSTA | <u>kate.drezner@dc.gov</u>

Pamela Oandasan

Data Analyst | DHCF | pamela.oandasan@dc.gov

Lena Lago Deputy Chief | HAHSTA | <u>lena.lago@dc.gov</u>

